



Website Clone Scripts / Custom Mobile App
Development / Digital Marketing / Graphic Designing


Our Services

NodeJS, ReactJS, AngularJS, PHP, HTML, CSS, JavaScript, MySQL, XML, Java, Swift

<u>Framework:</u> Laravel, Zend, Codelgniter, Smarty, CakePHP and Core PHP

CMS: Dolphin, Magento, OpenCart, Drupal, Wordpress, Joomla, PHP BB and PHP fox

Mobile Application: Android and iOS (Native and Hybrid)



Our Products







<u>Uber / Lyft Clone</u>













AdStar OLX / Quikr Clone



TindStar
Tinder Clone

About RebuStar





- 1. On demand Taxi booking software
- 2. Customizable frameworks
- 3. Uber clone script
- 4. Create your app with your brand name, logo and more.
- 5. Future of transportation.
- 6. A one-time investment to help you reap a lifetime of income.
- 7. Driver App
- 8. Rider App
- 9. Admin Panel

Technology Used in RebuStar



For Desktop Version:









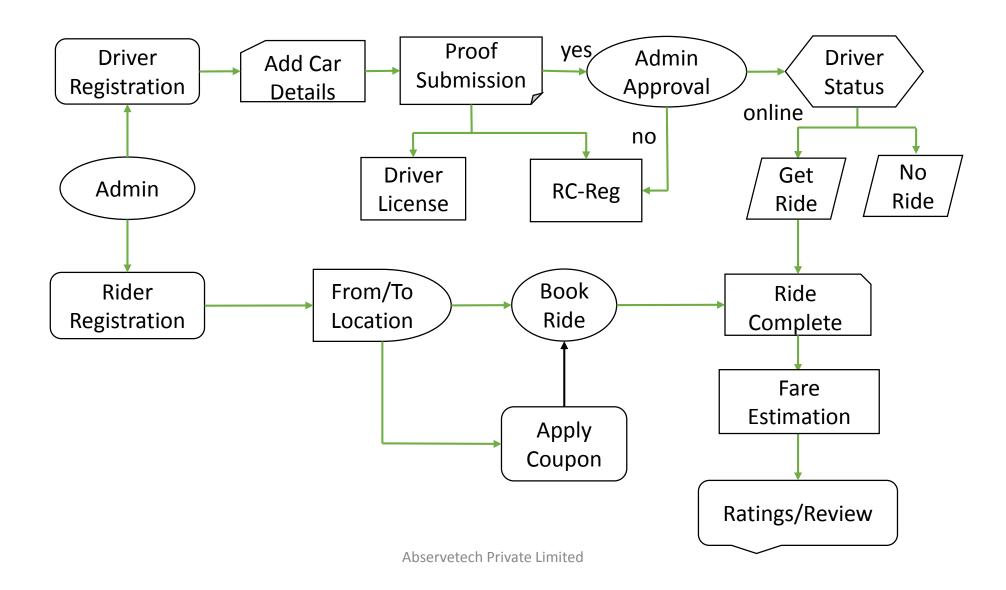
App Available in:





RebuStar Flow Diagram





Rider App Features

- 1. Profile creation
- 2. Desired location/favorite destination
- 3. Scheduled rides/scheduled trip
- 4. Desired vehicle option/select service type
- 5. Fare estimation
- 6. Promo codes
- 7. Push Notifications
- 8. Preferred driver/ Talk to your driver
- 9. Ride history
- 10. Payment modes
- 11. Ride cancellation/ Cancel trip/change/cancel booking
- 12. Trip verification



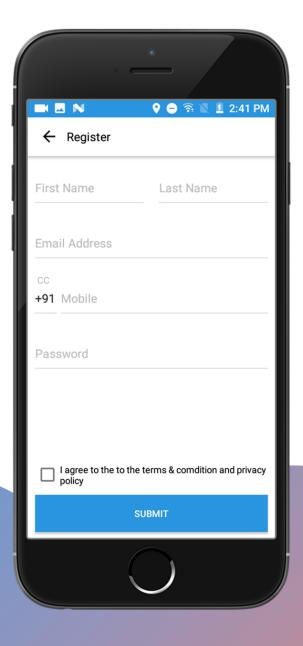




Register/Login

- 1. Manual signup
- 2. OTP verification
- 3. Email verification
- 4. Forget/Reset Password

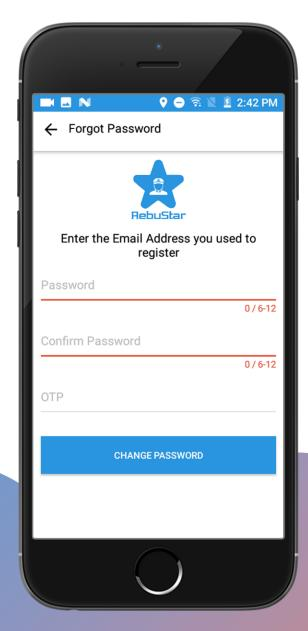




Registration page

Manual Registration of Personal Details

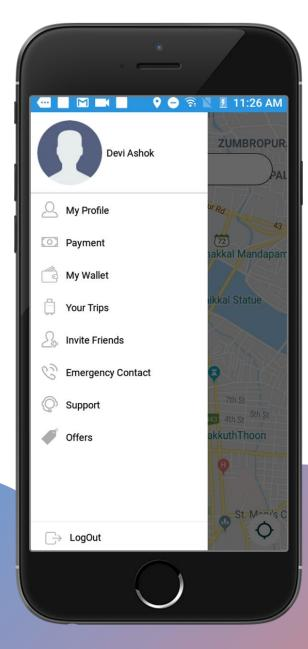




Forgot Password

- 1. Enter Mail-ID
- 2. Enter Password and OTP
- 3. OTP sent to Mail-ID or Phone number

Abservetech Private Limited

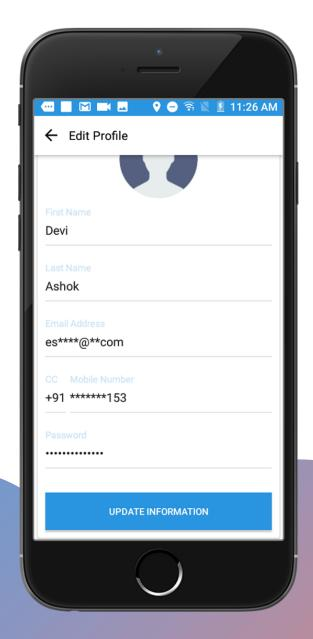




Rider Profile

- 1. Trip history, payment method can be viewed
- 2. Availability of offers
- 3. Amount in the my wallet



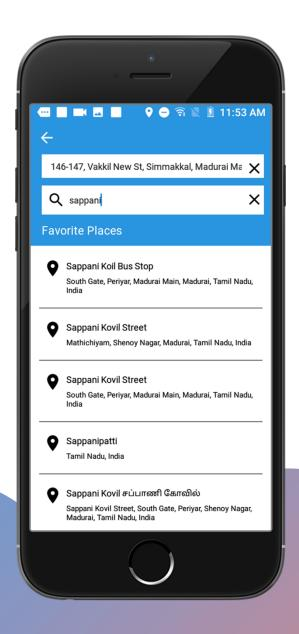


Edit Rider Profile

- 1. Edit rider profile
- 2. Name, mobile number or mail-id.

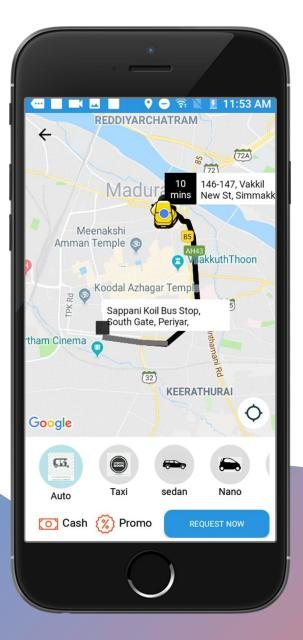
Abservetech Private Limited





From/To Location

- 1. Enter from and to location
- 2. Add location to favorites

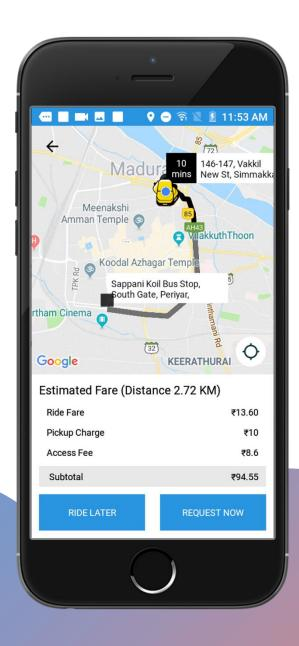




Request Now

- 1. Desired vehicle option
- 2. Apply promo codes
- 3. Receive message and mail on booking

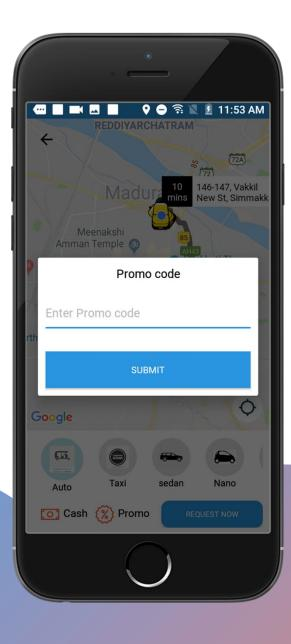




Request Later

Desired time and date can be selected

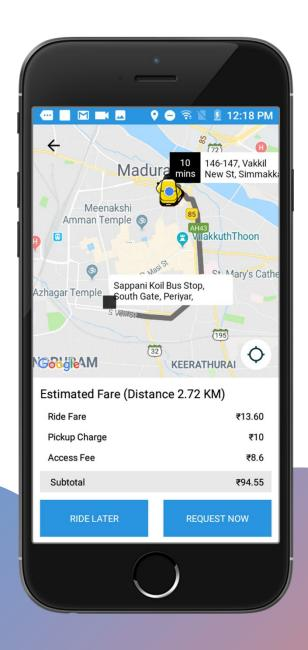




Promo Code

Promo codes can be allotted by the admin according to the season, date etc.,

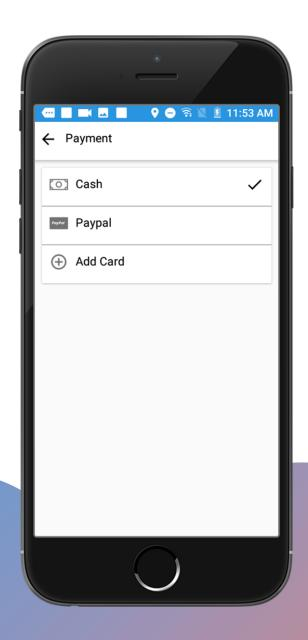




Estimated Fare

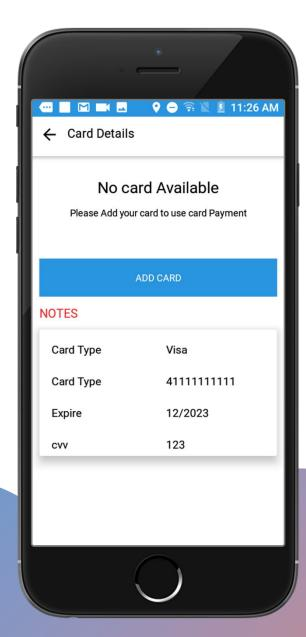
- 1. Fare estimation done based on city limits and peak hours.
- 2. Waiting charges
- 3. Access fee
- 4. Pickup charge





Payment method

- 1. Cash on Delivery/Card
- 2. Payment gateway
- 3. Add card

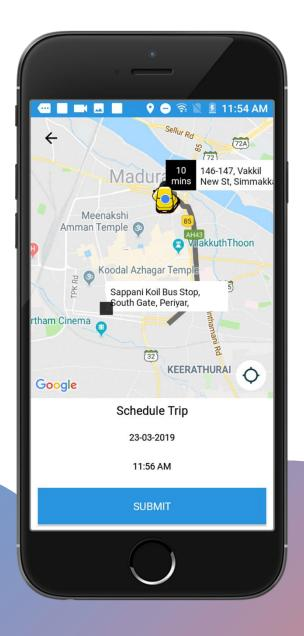




Card payment

Card details saved for future use

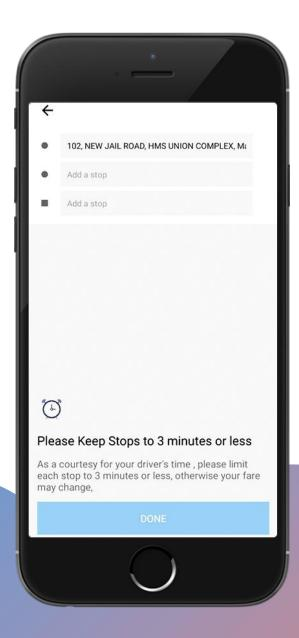




Scheduled trip

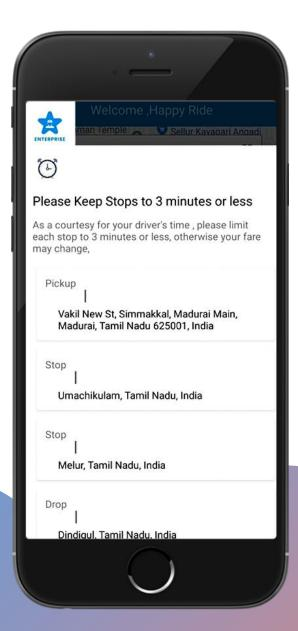
Request later shows the date and time for the upcoming trip.





Multiple Input

User can add multiple input for multiple stops.

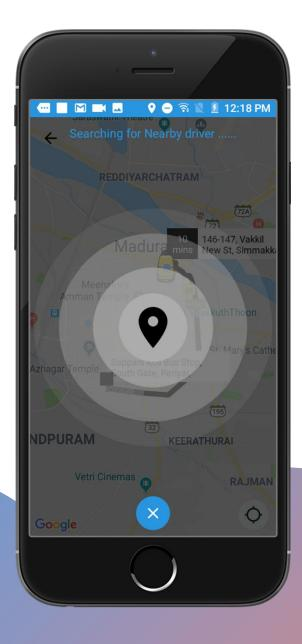




Multiple Stop

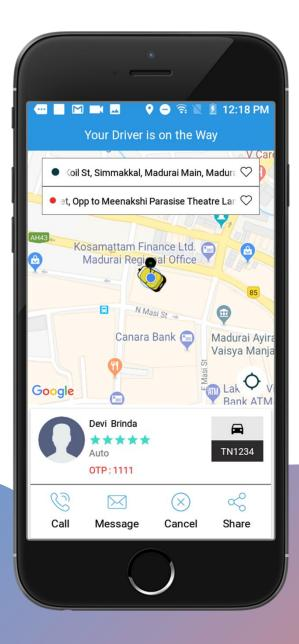
Multiple stops can be mentioned with pick up location, and the number of stops to be stopped





Nearest driver

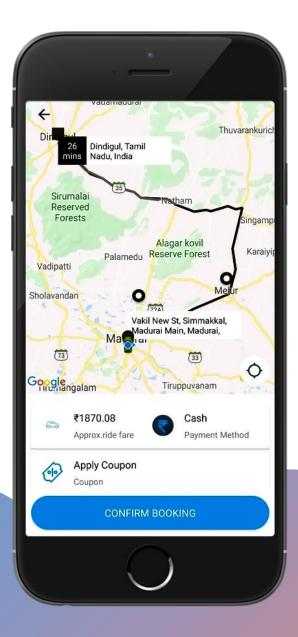
- 1. Searching for nearest driver
- 2. The trip is allotted to the nearest driver





Driver on the way

- 1. Driver details are displayed with OTP, Phone number
- 2. Vehicle Number
- 3. Driver details can be shared with other contacts.
- 4. Speak with driver
- 5. Cancel ride

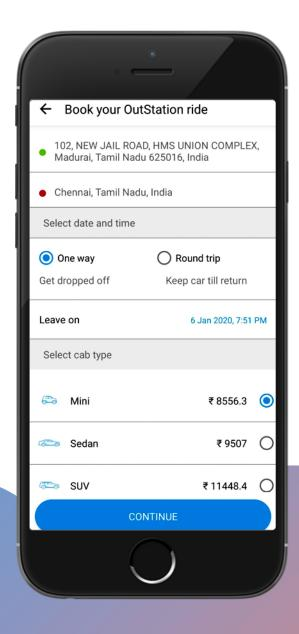




Estimation Screen

User sees the estimation screen with the details like coupon codes, cost and payment modes.

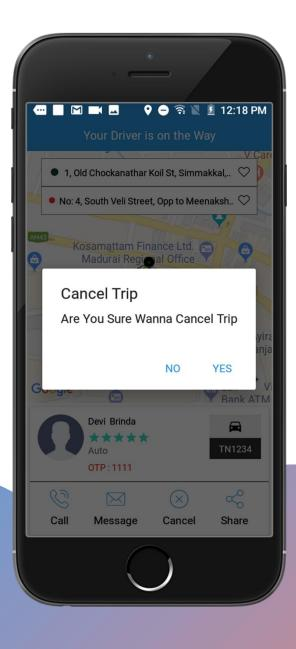




Outstation Ride

Location, date, time, Cab type, etc.

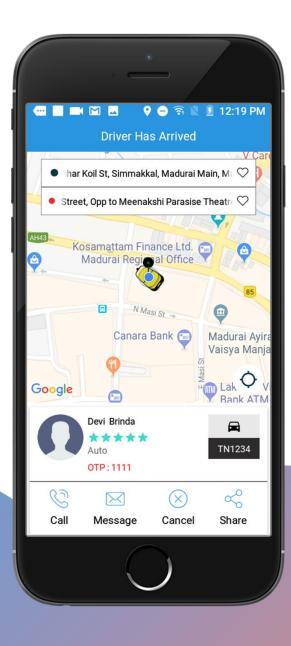




Cancel Trip

Cancel trip option

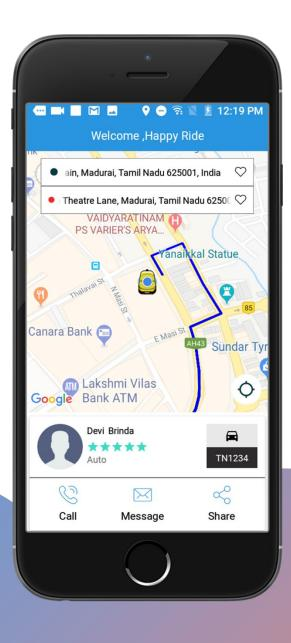




Driver arrived

Notification is arrived when driver has reached from location

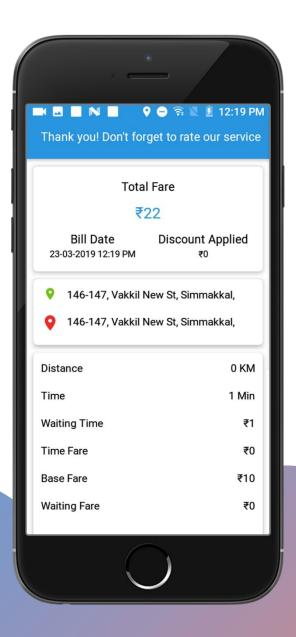




Ongoing ride

Live ride tracking

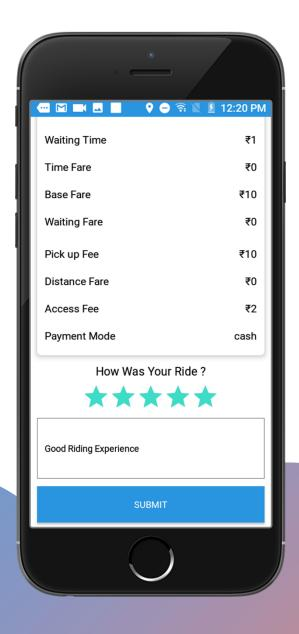




Fare Details

Fare details is showed along with rate/km, waiting charge, pickup fare & tax.

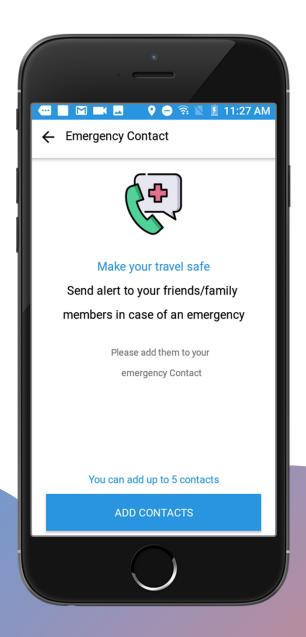




Rating/Review

- 1. Rate the ride
- 2. Comments
- 3. Booking history

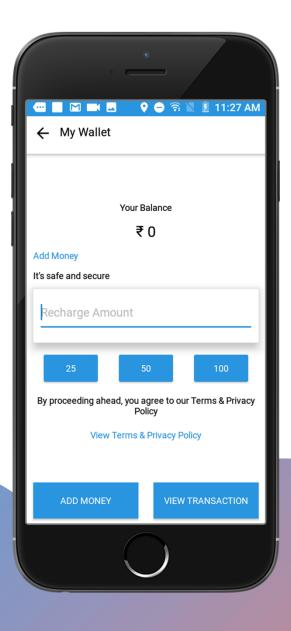




Emergency contacts

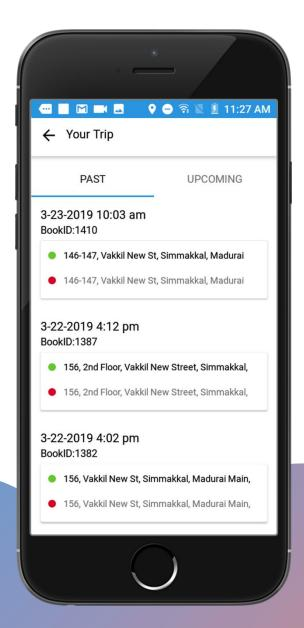
Alert can be sent to friends/family circle





Wallet balance

Balance wallet can be added to the wallet. It enables to add money and view the transaction.

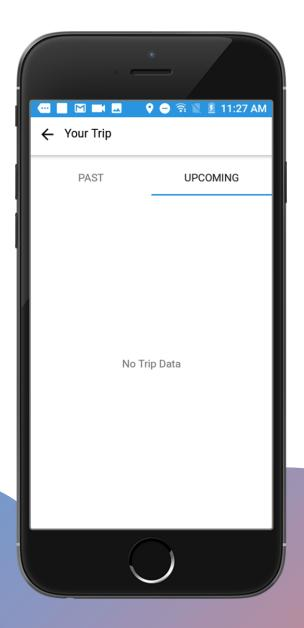




Trip history

Past and upcoming trip history details. It shows date, time and location.

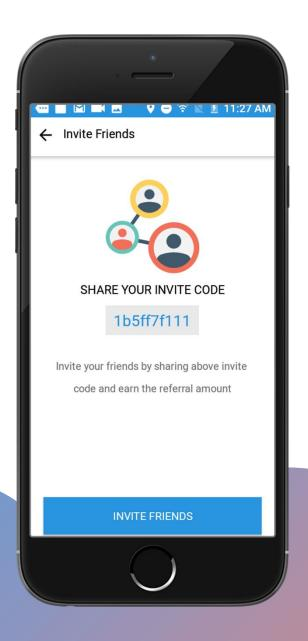




Upcoming ride

Date and time for upcoming ride

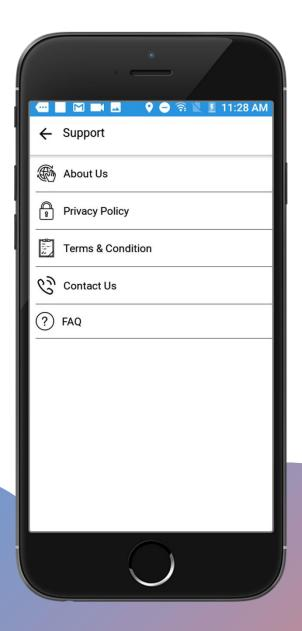




Invite Friends

Share invite code and add amount in referral amount

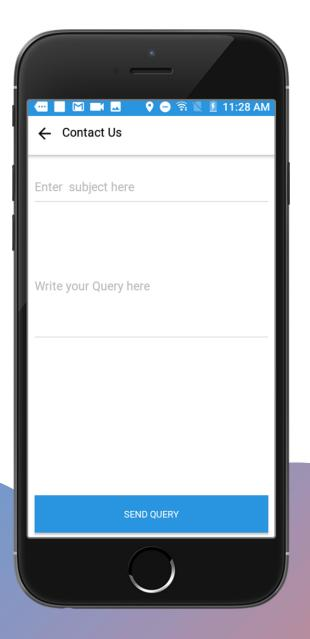




Support

- In support page, details of admin is available for contact
- 2. FAQ
- 3. Terms & conditions

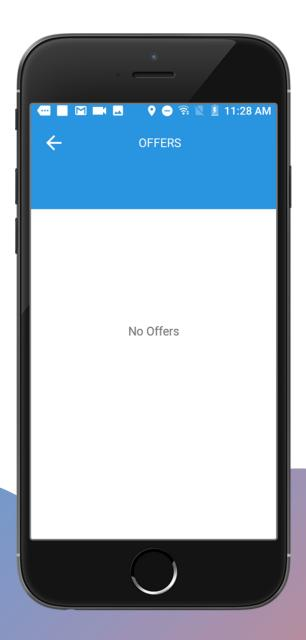




Contact us

User can send any query to the admin directly, with a subject and a description.



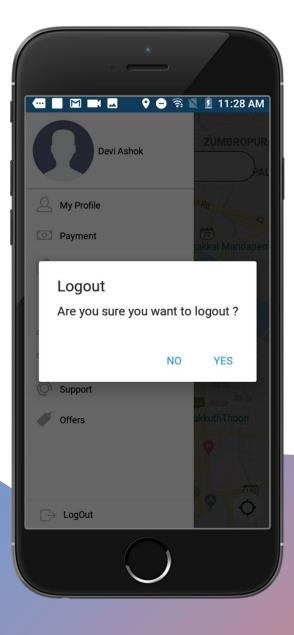


Offers

Offers are made available by admin.

Abservetech Private Limited





Logout page

Temporary logout



Driver App Features

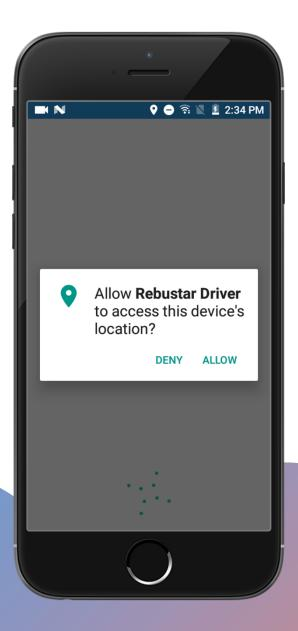




Login/Register page

Login/Register in driver app

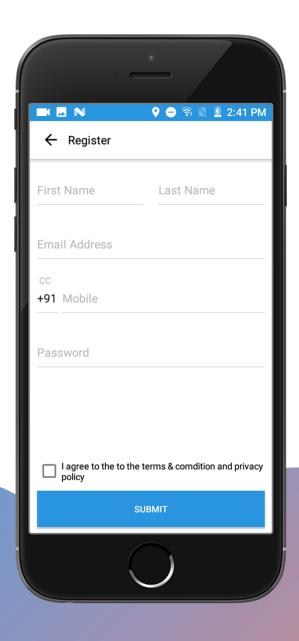




Allow permission

Permission to use device location

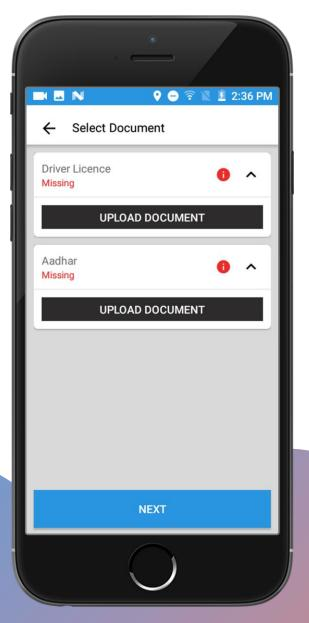




Register page

Entering the personal details of driver



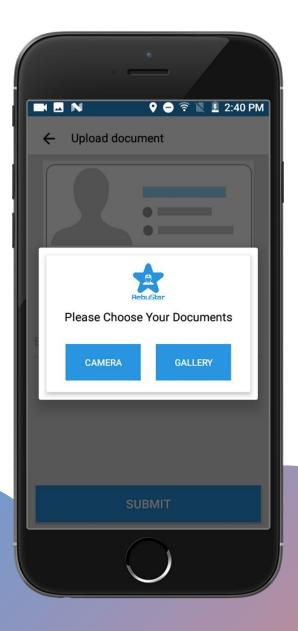


Driver document

- 1. Driving license, Aadhar card upload
- 2. Upload Driver Proof

Abservetech Private Limited

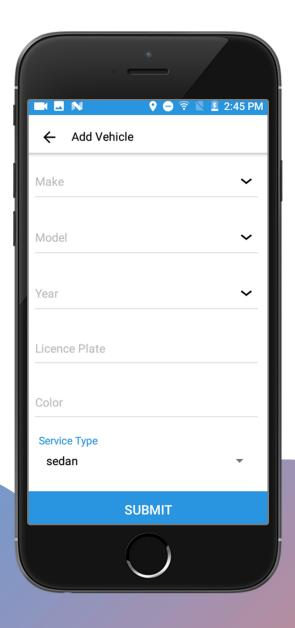




Choose document

Choose proof document from gallery or camera

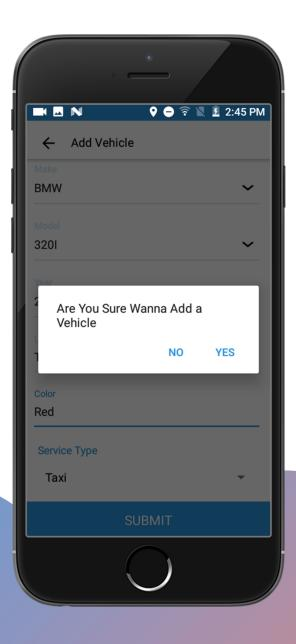




Add vehicle details

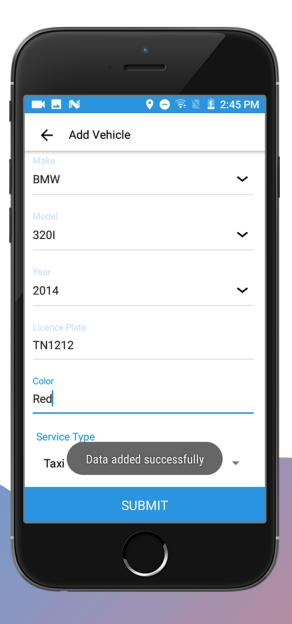
Add details of vehicle, model year, license plate etc.,





Vehicle confirmation

Push notification before adding vehicle



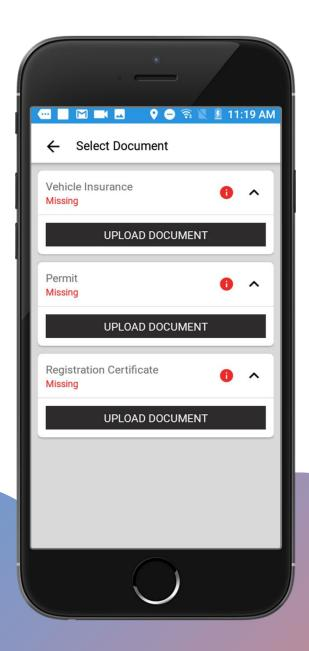


Details added

Shows vehicle added successfully after adding the details

like Car type, Model, Year, Colour, etc.

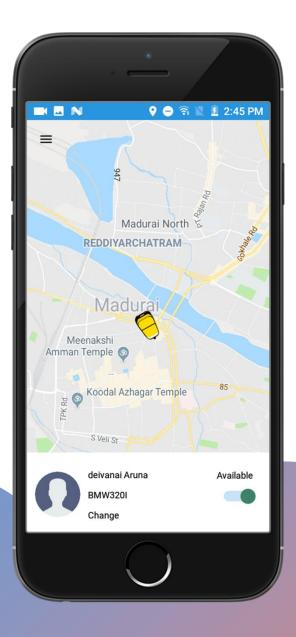




Vehicle document

 Upload documents of vehicle insurance, permit, registration certificate

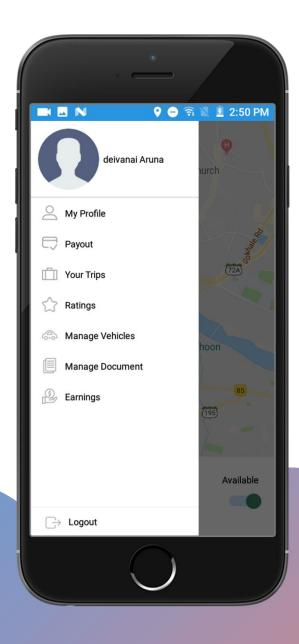




Driver online

 Driver can change online and offline mode by using available option

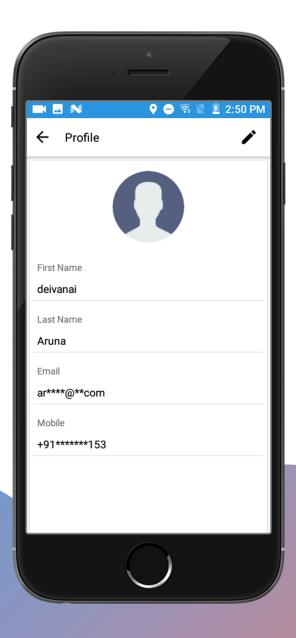




Driver profile

- 1. Edit driver profile
- 2. Payouts, ratings, trip history, etc. can be viewed
- 3. Manage documents and vehicles details

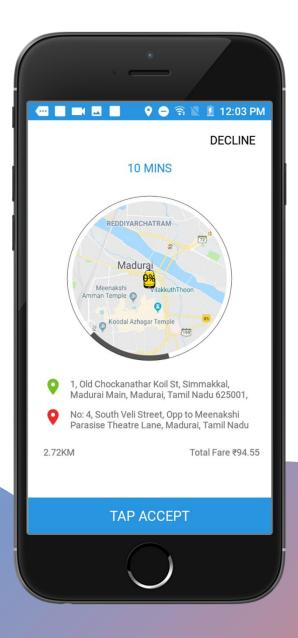




Edit profile

Driver can edit his personal details like name, email and mobile number.

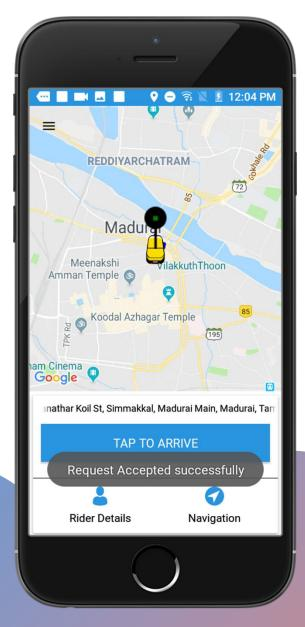




Accept ride

Tap to Accept the ride or decline ride

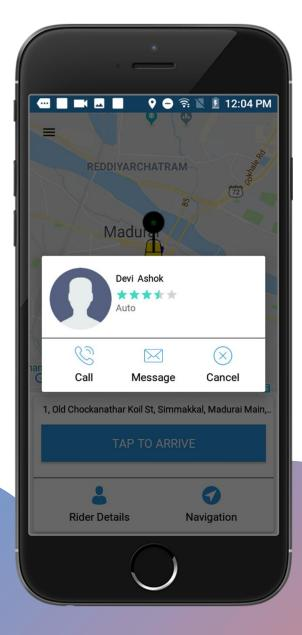




Tap to arrive

- 1. Request is accepted
- 2. Tap to arrive the rider location

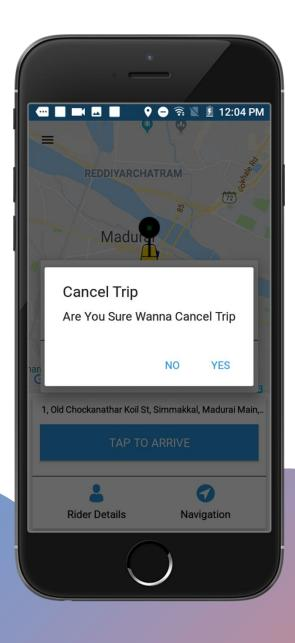




Rider details

Driver taps to view rider details phone number

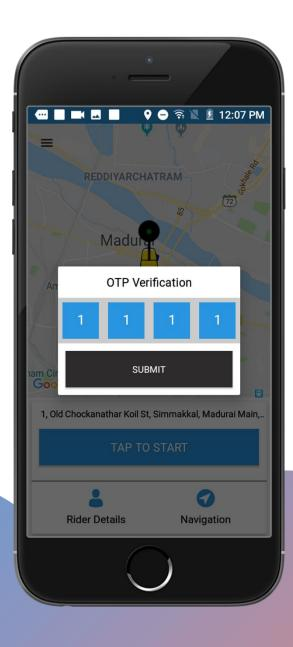




Cancel trip

Driver can cancel the trip. It shows a pop up to confirm the trip cancellation.

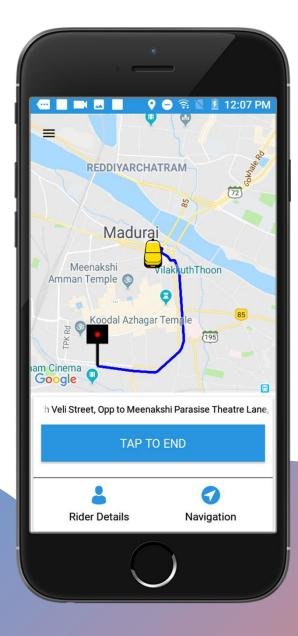




OTP verification

Rider provides OTP to driver, to start the ride

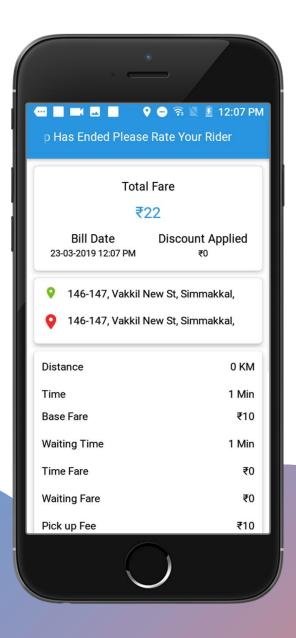




End ride

Click tap to end to end the ride after the ride is completed.

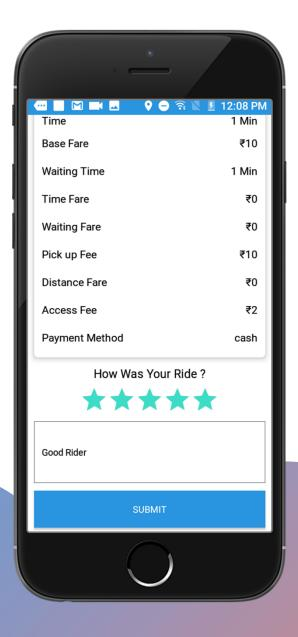




Total fare

Total fare calculation displayed for the driver

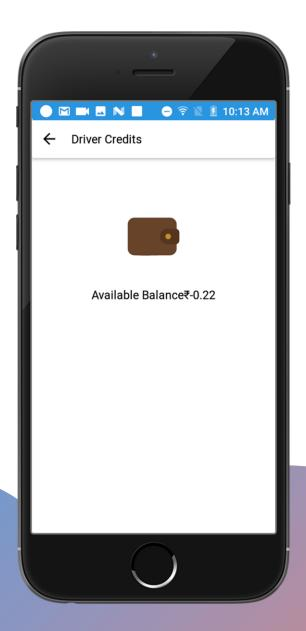




Rate the rider

The driver can rate and review the rider.





Driver Credits

Driver credits is viewed

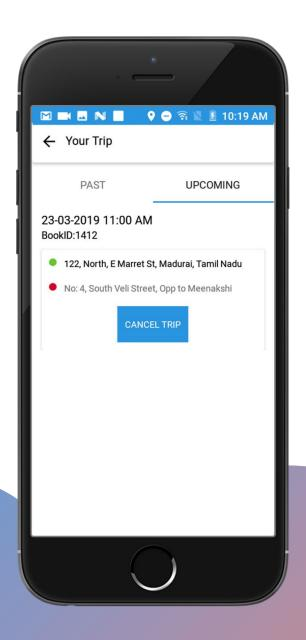




Past trip

Driver can view the past trip history with the location, date and time

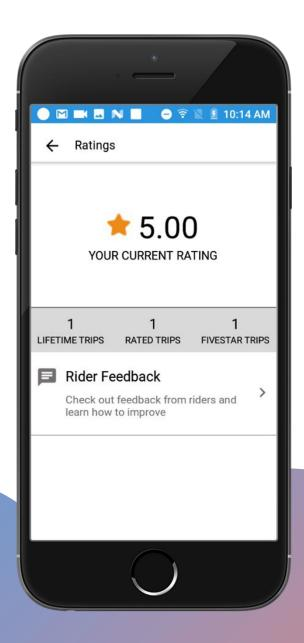




Upcoming trip

- 1. View upcoming trip
- 2. Option to cancel trip

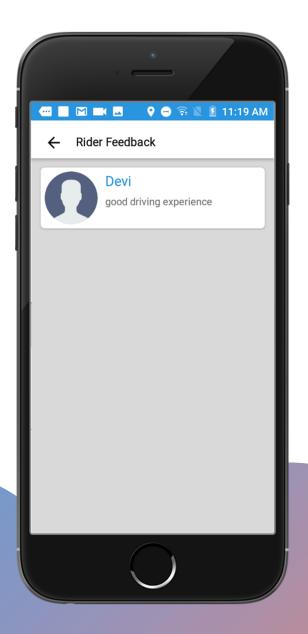




View ratings

Driver can view the ratings from the rider.

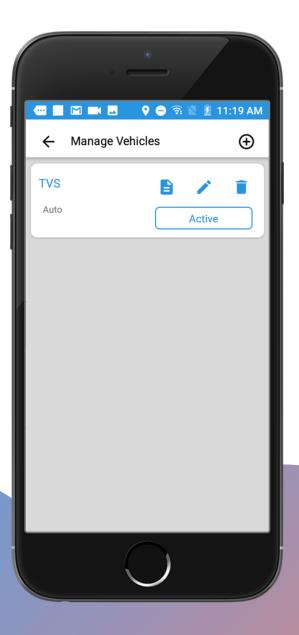




Rider Feedback

Driver can also view the feedback from the rider.

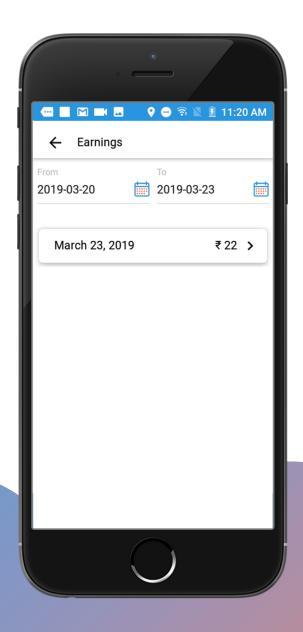




Manage vehicles

It is possible to edit or delete. It is possible to edit the vehicle type, model, color, etc.

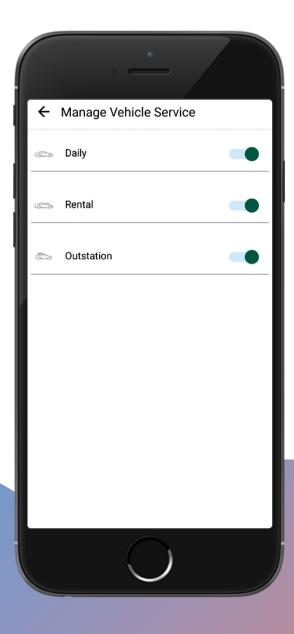




Earnings report

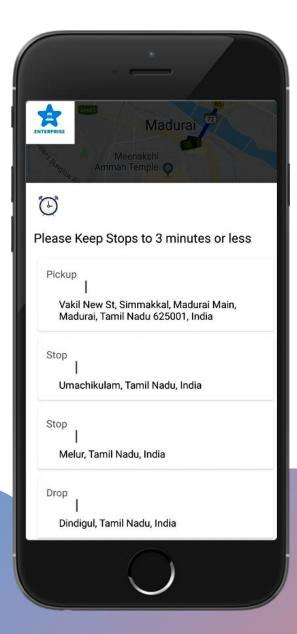
Earnings report viewed date wise





Manage Vehicle Service

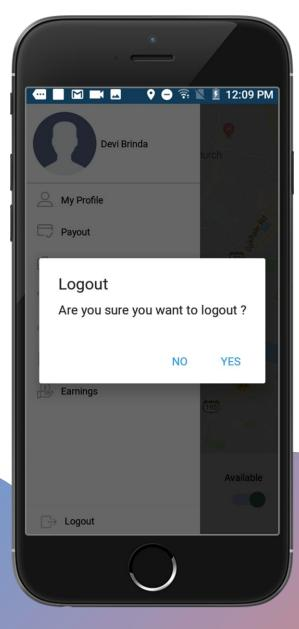
Vehicle service can be managed based on daily, rental and outstation.





Multiple Stop

Multiple stop option includes the details like pick up location, number of stops and the drop location.





Logout page

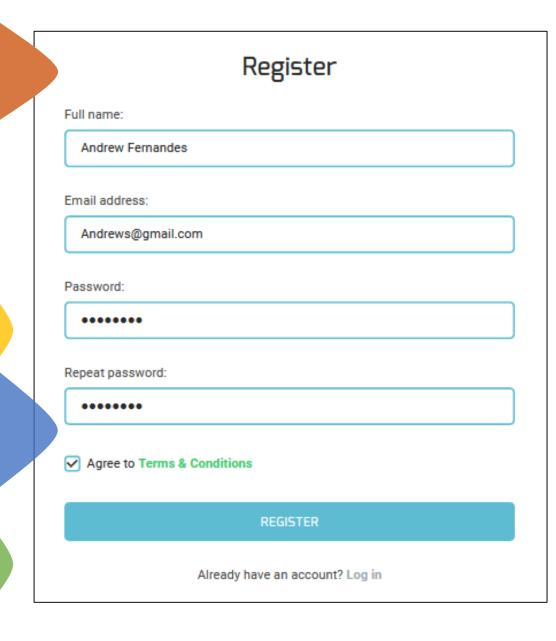
Logout option available for logging out temporarily.

Admin Panel Features



- 1. Gods eye view/powerful admin dashboard
- 2. Advance fare management city wise rate card, peak hours rate, promo codes
- 3. Earnings report
- 4. Trip report/work history/review system
- 5. Taxi company management
- 6. Driver details/availability/transaction
- 7. Rider details
- 8. Payment details
- 9. Payment gateway
- 10. Reviews & feedback







Registration

- 1. Manual signup
- 2. OTP verification
- 3. Email verification
- 4. Forget/Reset Password

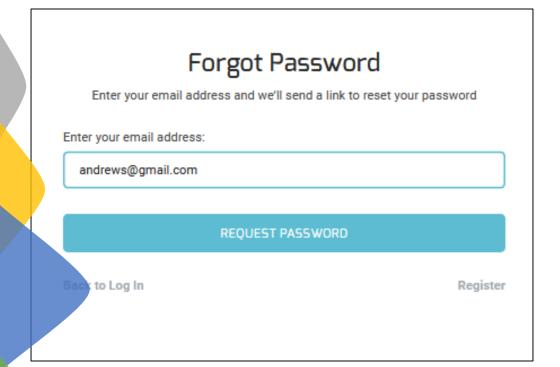


	Login
	Hello! Log in with your email.
Email address:	
MaryLouis@ab	servetech.com
Password: Forgot Password?	
	LOG IN
	Don't have an account? Register

Login

Admin can login using mail-id

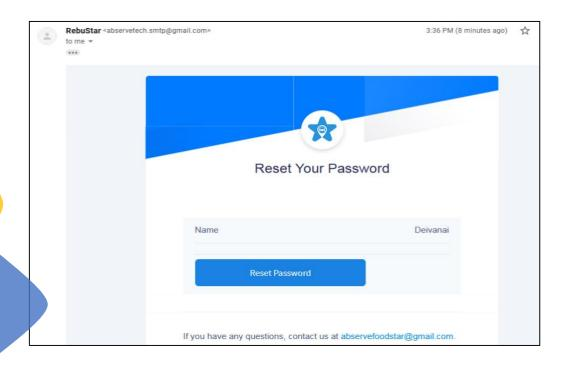




Forgot Password

User will enter their email id for which they forgot the password. And will request for the password.

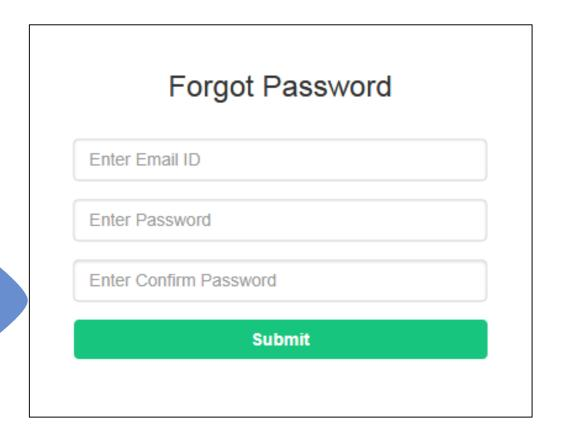




Reset Password

Once they request for the password, the password will be sent to the entered email address.



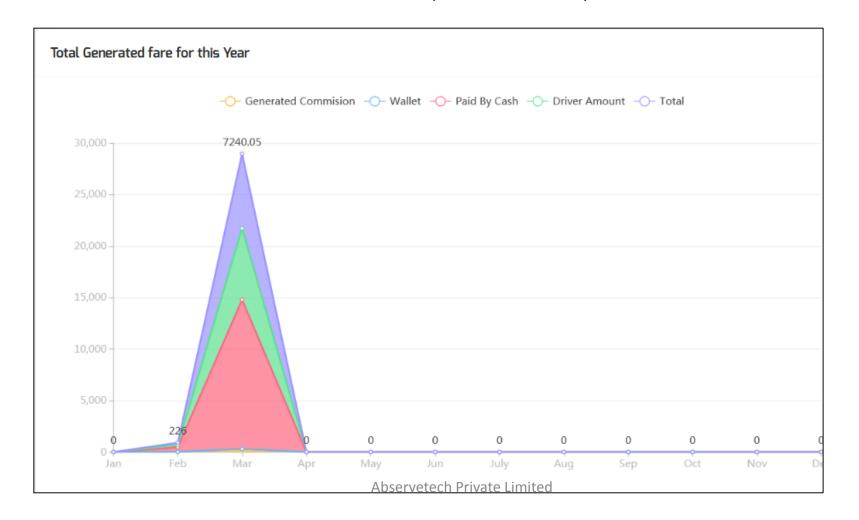


Change password

Fare Statistics



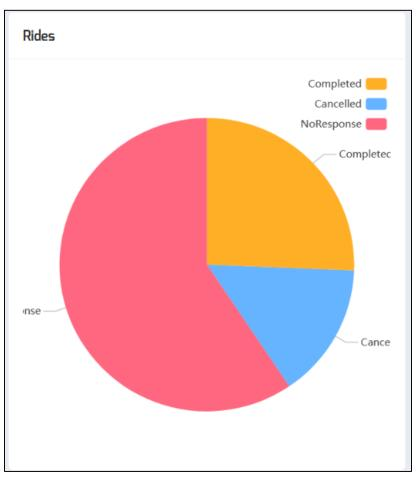
Total fare generated is represented in the form of graph. It will represent payments through wallet, cash, generated commission, driver amount, etc.



Rides Graph



The ride details are shown in the graph differentiating between completed, canceled and no response rides.

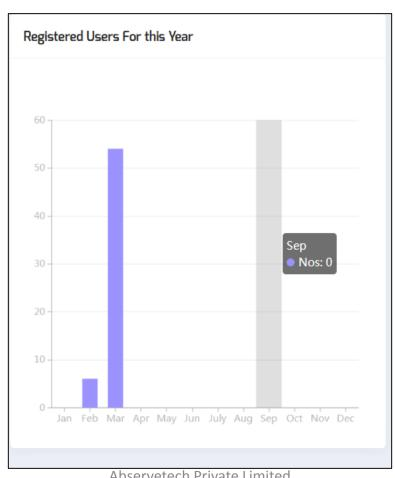


Abservetech Private Limited





The graph can also show the number of registered users for the year.

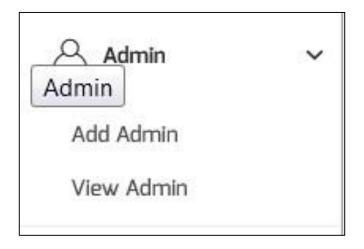


Abservetech Private Limited

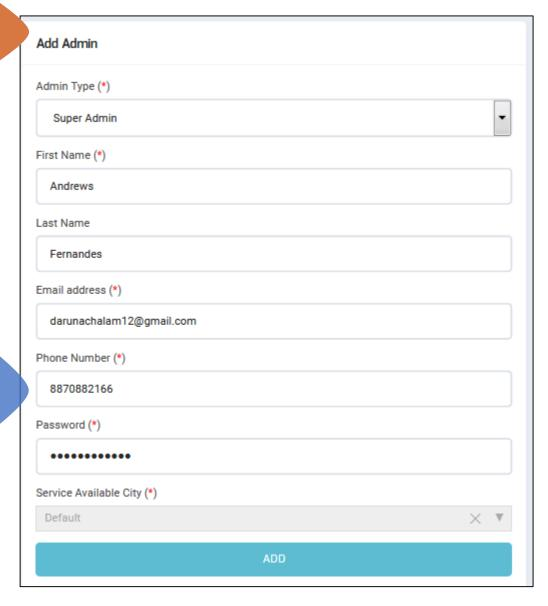


Admin Menu

The admin menu has two options. One to add admin and the other to view admin.







Add Admin page

- 1. Manual signup
- 2. OTP verification
- 3. Email verification
- 4. Forget/Reset Password

View Admin profile



The admin can view their profile with the details like name, email, mobile number, admin type (Super admin), Service availability in a specific city.

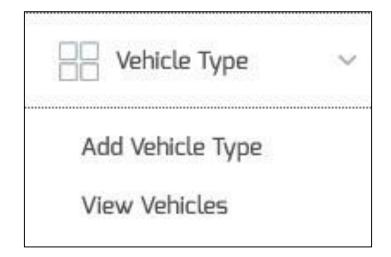
ADMIN PROFILE : Andrews	
First Name (*)	Last Name
Andrews	Fernandes
Email (*)	Phone (*)
darunachalam12@gmail.com	8870882166
Admin Type (*)	Service Available City (*)
Super Admin ▼	Default × ▼
UPDATE DELETE	
GO BACK	

Abservetech Private Limited

Vehicle type menu



This menu has two options. "Add vehicle type" option to add the vehicle type, and "View vehicle type" option to view the already added vehicles.

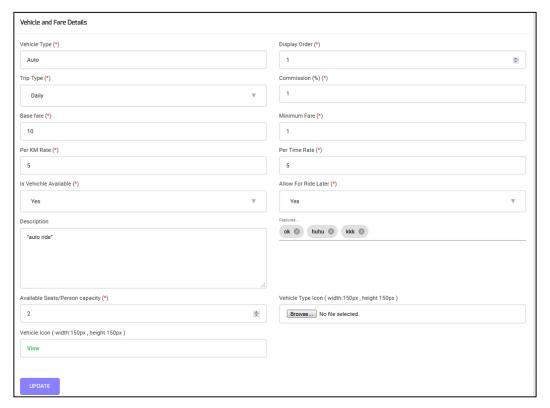


Add / Update Vehicle & Fare Details



Vehicles details includes, Vehicle type, Trip type, Vehicle availability, etc.

Fare details includes, Per Km fare, Per time fare, Commission percentage, minimum fare, etc.



Abservetech Private Limited

Add / Update Driver Conveyance Details



Includes options like whether conveyance charge needed or not and the conveyance charge.

Driver Conveyance (Pickup Charge) Details		
Is Conveyance Charge Needed (conveyanceAvailable)	Conveyance Charge	
Yes ▼	10	•
UPDATE		





It takes in, the details like whether the tax applicable. If yes it includes the tax percentage.

Tax Details			
Is Tax Applicable		Tax (%)	
Yes	▼	5	₩





It includes option to add, cancellation charge for the driver and rider.

Cancellation Details			
Cancellation Charge for Rider		Cancellation Charge for Driver	
50	*	50	*





Can add peak hour details like timing and fare details at those hours.

ak Hour 1 art Time End Time 3:00 PM srease in Total Fare (%) ak Hour 2 art Time End Time End Time End Time 6:00 PM	
1:00 AM rease in Total Fare (%) sak Hour 2 art Time End Time 6:00 PM	
ak Hour 2 art Time End Time 6:00 PM	
ak Hour 2 art Time End Time 3:00 PM	
ak Hour 2 art Time End Time 3:00 PM 6:00 PM	
art Time End Time 3:00 PM 6:00 PM	
art Time End Time 3:00 PM 6:00 PM	
3:00 PM 6:00 PM	
rease in Total Fare (%)	
50	





Can add number of night hours with the start time and end time and the increase in the total fare.

Night Hours Details	
Night Hour 1	
Start Time	End Time
11:00 PM	02:00 AM
Increase in Total Fare (%)	
50	





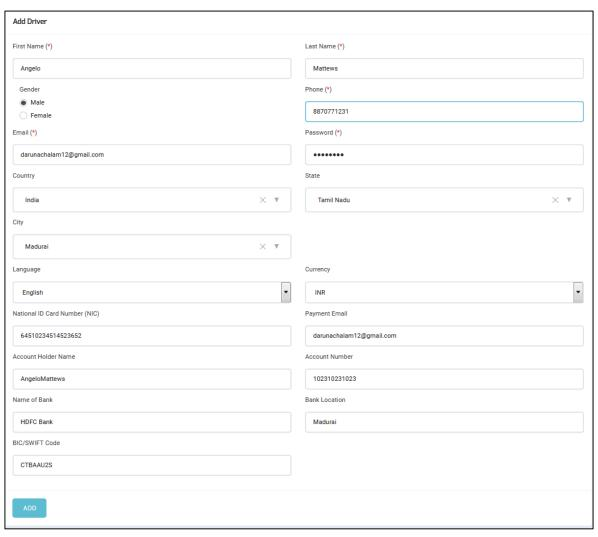
Driver can add waiting time details. If the waiting charge is applicable, it include the number of minutes to wait and charge to wait for that specific time.

Waiting Time Details	
ls Waiting Time Charge Applicable	
Yes	•
How much time (in Minutes), application can exclude from the actual waiting time of a trip	
15	
How much charge (Per Minute), application can apply for the remaining waiting hours exce minimum allowable wating time of total wating time	ept the
15	*





Involves driver details and the bank details of the driver.

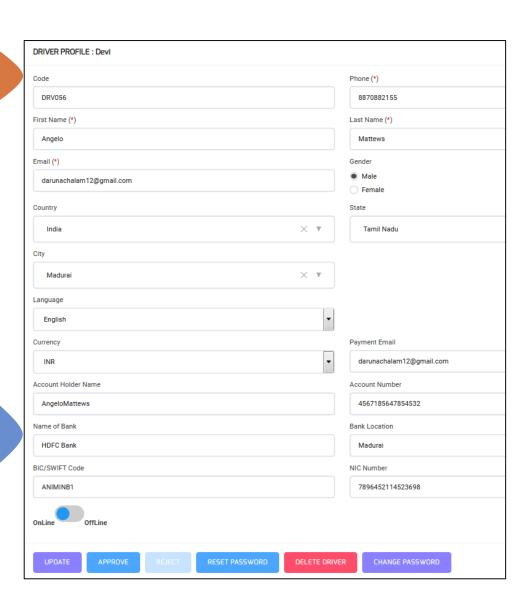


Driver menu





- 1. Add/View drivers
- 2. View online/offline Drivers





Driver Profile

Update, approve, delete drivers





Driver documents can be viewed such as driving license, passing, and Insurance.

DOCUMENTS : Devi		
Driving License Driving License not found	Passing Passing not found	Insurance Insurance not found
Browse No file selected.	Browse No file selected.	Browse No file selected.
Expire Date	Expire Date	Expire Date
3/30/2019	3/30/2019	3/30/2019
SUBMIT	SUBMIT	SUBMIT





Driver's taxi page has the options like car make, vehicle type, status.\, possible to add driver credit.

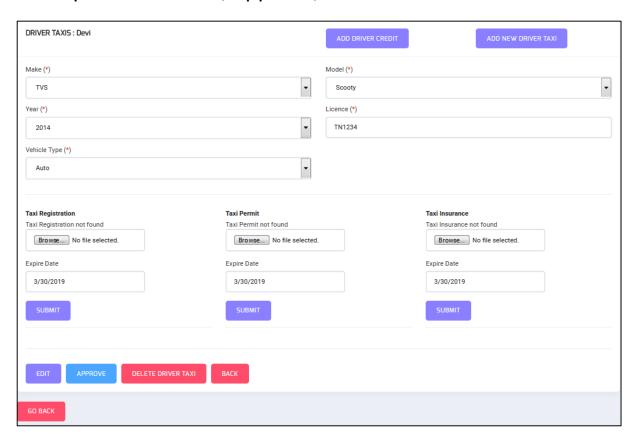
DRIVER TAXIS : Devi		ADD DRIVER CREDIT	ADD NEW DRIVER TAXI
Action	Car Make TVS	Vehicle Type Auto	Status inactive
,	Toyota	Taxi	inactive
GO BACK			

Driver Taxi Details



The admin can view, check and approve the driver details like taxi registration, Taxi permit, taxi insurance.

It is possible to edit, approve, and delete driver taxi.



Add Driver Credits



The admin can choose the driver and the package for the concerned driver.

Activate New Package	
Choose Driver	
Devi Brinda	~
Choose Package	
SuperPack	_
SUBMIT	
GO BACK	





Add Driver Taxi	
Driver Name	Car Owner Name
DeviBrinda	AngeloMattews
Car Registration Number (*)	Chaisis Number
TN1212	856479
Make (*)	Model (*)
Toyota	Aqua
Year (*)	
2015	
Vehicle Type (*)	Vehicle Color (*)
Taxi	Blue
ADD	





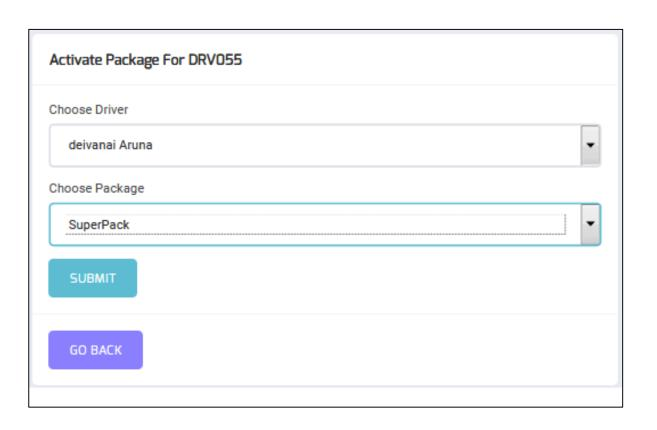
Manual signup

Activate New Package	
Choose Driver	
deivanai Aruna	•
Choose Package	
Super Offer	•
SUBMIT	
GO BACK	

Activate New package for particular Driver



Manual signup







The admin can also edit the package with the amount, credits, also they can delete the package.

Edit Package
Name Of the Package
Super Offer
Amount Of the Package
1000
Credits for the Package
10
SUBMIT DELETE
GO BACK





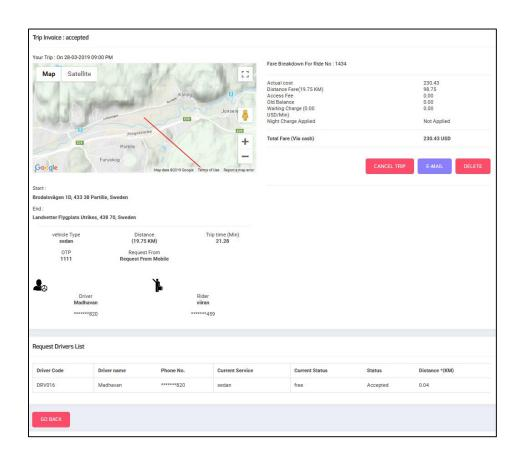
Admin can also add rider, edit rider and edit rider details

Riders Details:	
First Name (*)	Last Name (*)
Joseph	Fernandes
Email (*)	Phone (*)
deivanai@ymail.com	8870882232
Country	State
India	Tamil Nadu × ▼
City	
Madurai × ▼	
Gender	Language
Male	English
Female	
Currency	Profile Status
INR ▼	Active
UPDATE DELETE RESET PASSWORD	
GO BACK	





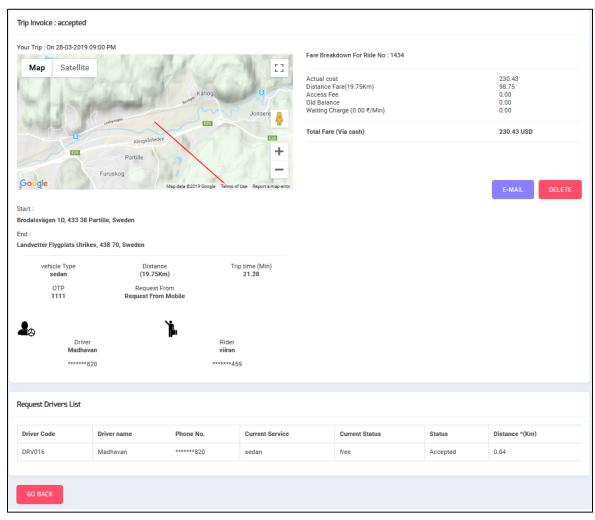
Can view and edit the trips page.



Ongoing Trips



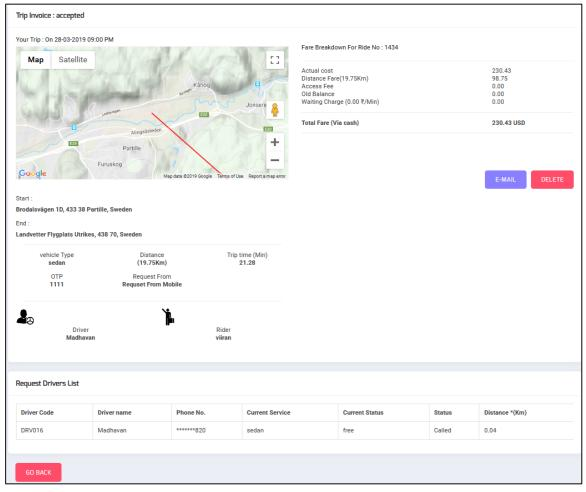
The admin can view the ongoing trip details.



Upcoming Trips



Upcoming details of the trips of the rider and rider can be viewed by the admin.

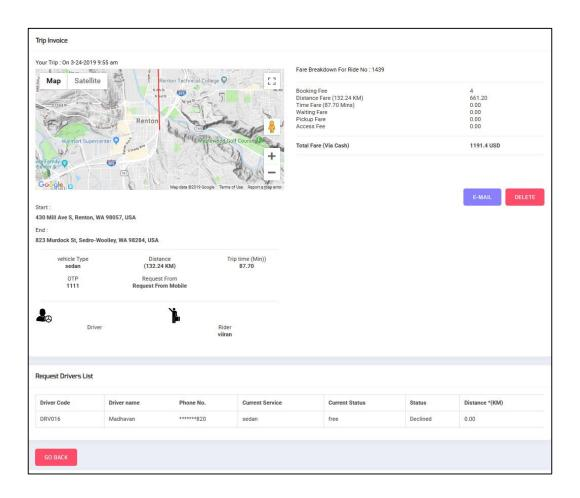


Abservetech Private Limited





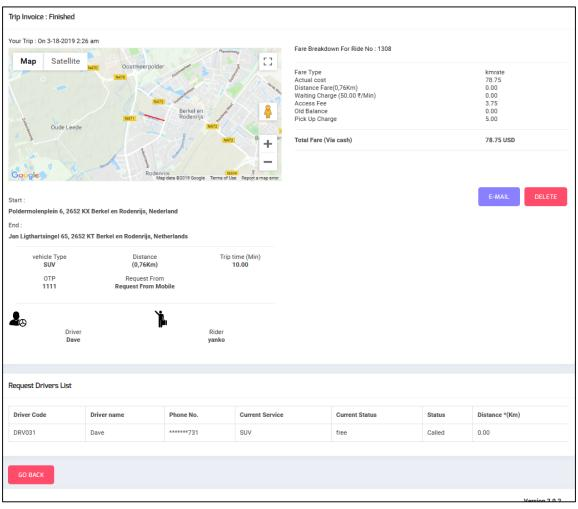
Admin can also check about the no response trips







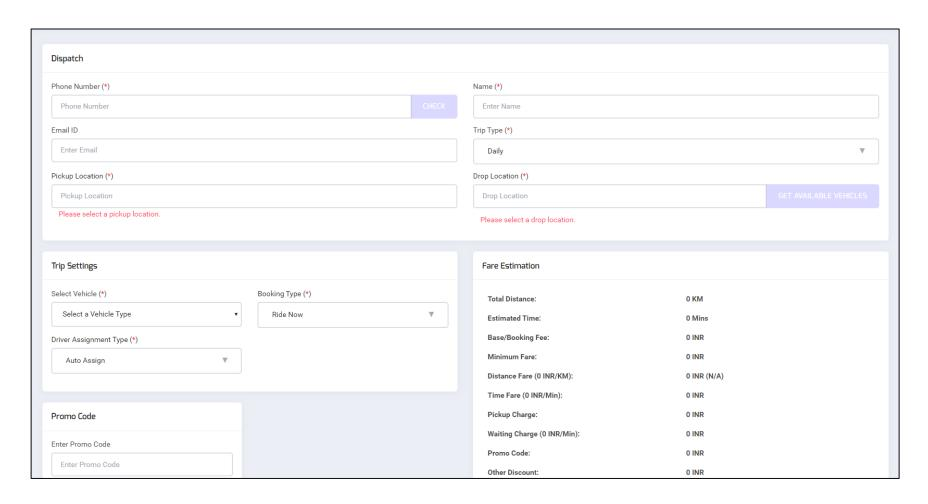
Past trips and the trip history can be viewed by the admin.







Admin can dispatch taxi manually

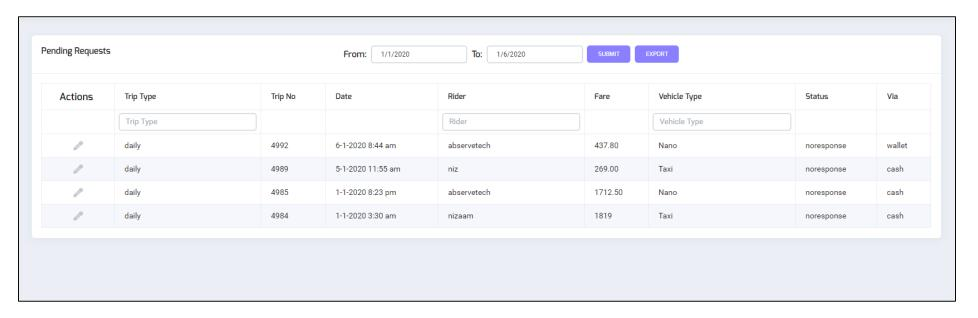






The admin can view the pending requests and can respond accordingly.

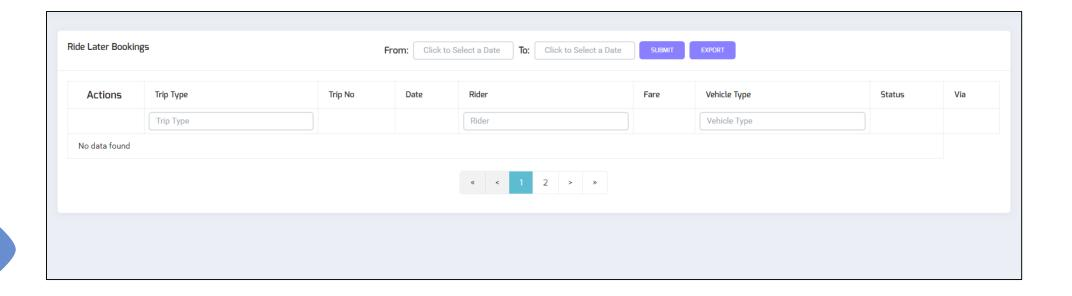
It has all the details like trip type, trip number, rider details, fare, etc.







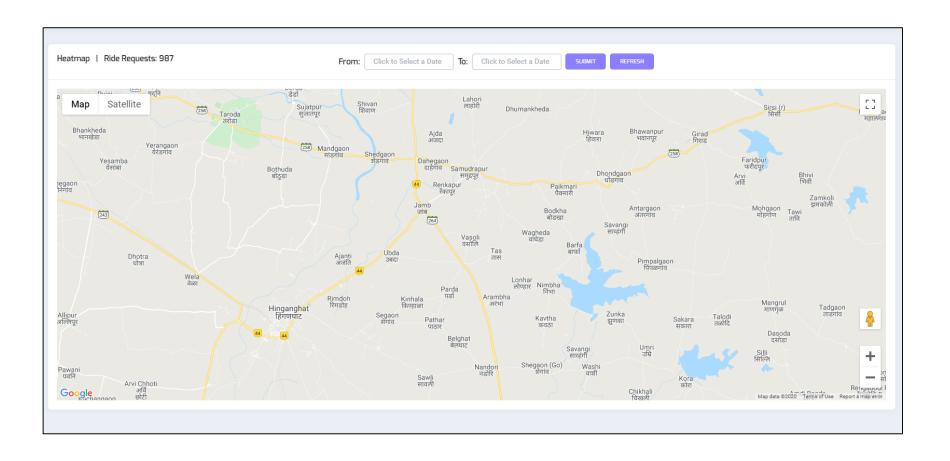
The rider can book the future rides. They can schedule the rides.







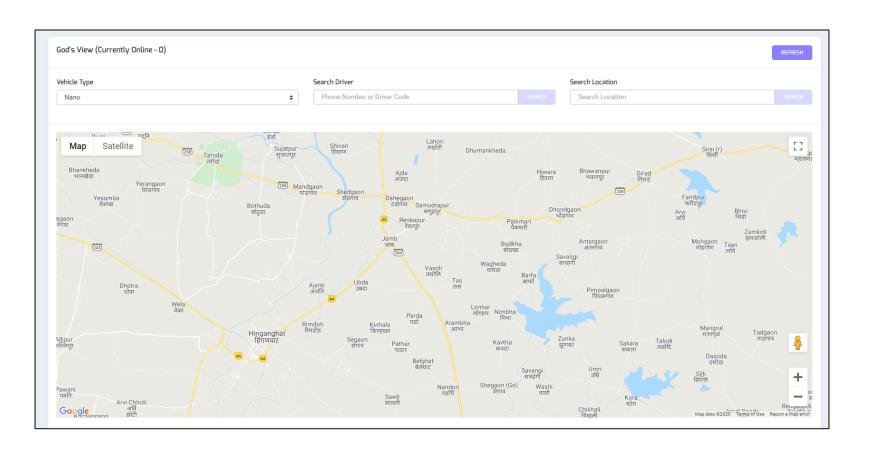
Heat map option s available to avoid traffic jams, and for a improved customer service.







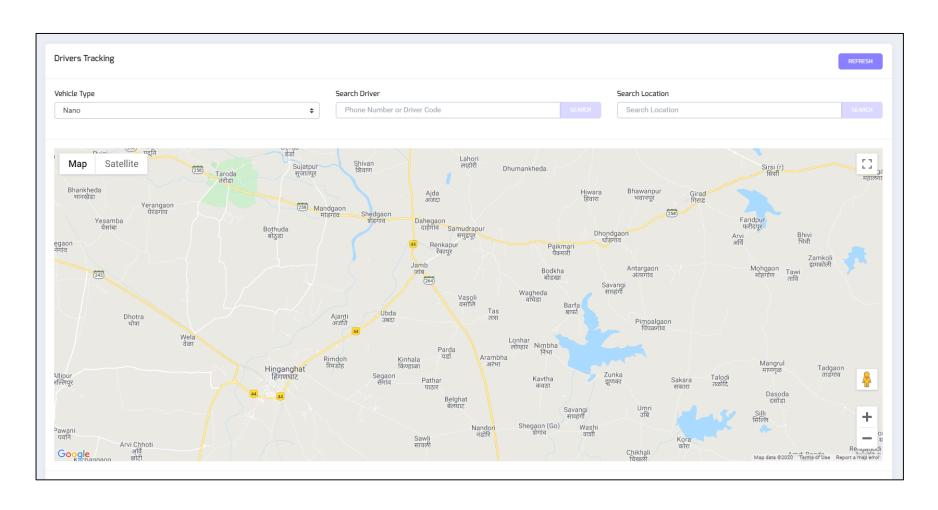
Enables to track the location of an driver using google map.







To track a individual driver







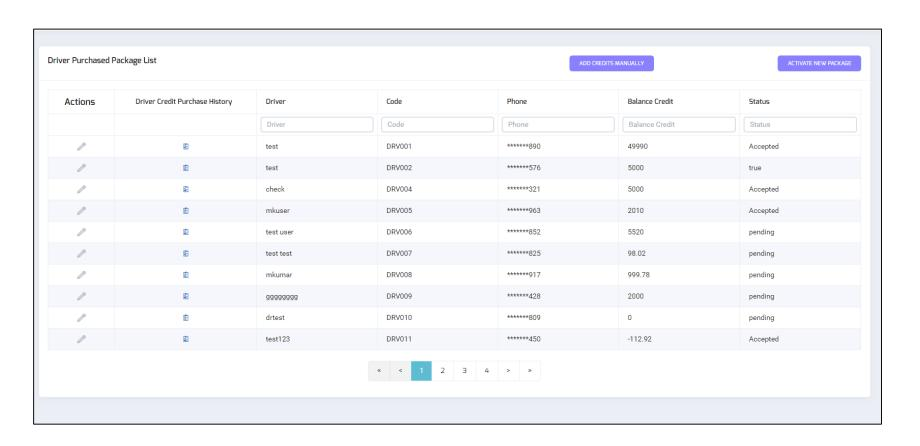
Driver payment package list involves the package name, package amount, package credit, etc.

Actions	Package Name	Package Type	Package Amount	Package Credit	Package Validity (Number of Days)
	Package Name	Package Type	Package Amount	Package Credit	Package Validity (Number of Days)
	ASD	subscription	100	Not Applicable	10
	SuperPack	commission	500	100	Not Applicable
	Super Offer	topup	1000	10	Not Applicable
	Namibia	commission	20	10	Not Applicable
	Name	commission	100	0	Not Applicable
	English	commission	100	100	Not Applicable
	Super	commission	100	100	Not Applicable
	JHB	commission	20	20	Not Applicable
	Minimum_Wallet	subscription	0	Not Applicable	12
	Minimum_Wallet	subscription	1	Not Applicable	12
		44	< 1 2 3 4 > »		





The admin can manage the driver credits history.







In the driver settlements details, the admin can view transaction details history, wallet details history, driver name, driver code, wallet balance, etc.

	View Wallet Details History	Driver Name	Driver Code	City	Phone	Wallet Balance
		Driver Name	Driver Code	City	Phone	Wallet Balance
Ē	SEE:	test	DRV001	Smyrna	******890	49990
Ē	500	test	DRV002		*****576	5000
Ē	500	check	DRV004		*****321	5000
	<u>des</u>	mkuser	DRV005		*****963	2010
	<u>Geo</u>	test user	DRV006		******852	5520
	<u>GEB</u>	test test	DRV007		******825	98.02
	<u>Gas</u>	mkumar	DRV008		******917	999.78
	GER	99999999	DRV009		*****428	2000
	<u>GEB</u>	drtest	DRV010		******809	0
Ė	<u>Gran</u>	test123	DRV011		*****450	-112.92

Rider Settlement Details



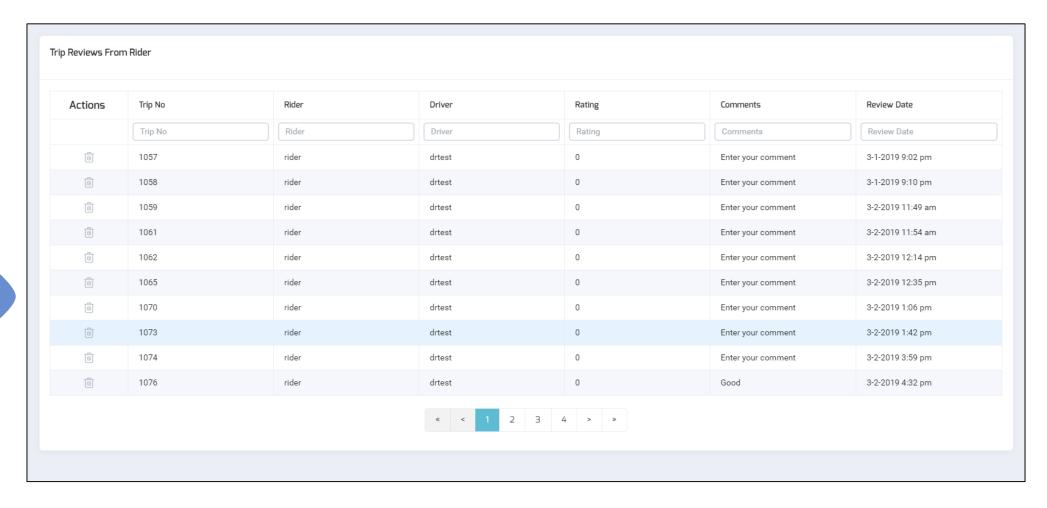
Rider settlement details includes transaction details, rider name and their balance in the wallet.

View ransaction Details	Add Payment	Rider Name	Phone	Wallet Balance
		Rider Name	Phone	Wallet Balance
	1	vamsi	9959033530	100
	1	Udyan	9871466213	0
		ludie	9874126880	0
		Mrinal	9986518875	0
		Devi	8870882153	88.62
	1	rider	9709709709	50
	1	tester	9809809809	300
		test	1111111111	0
	1	niz	8220844459	4816.05
		John	6970335856	0
		« < 1 2	3 4 > »	





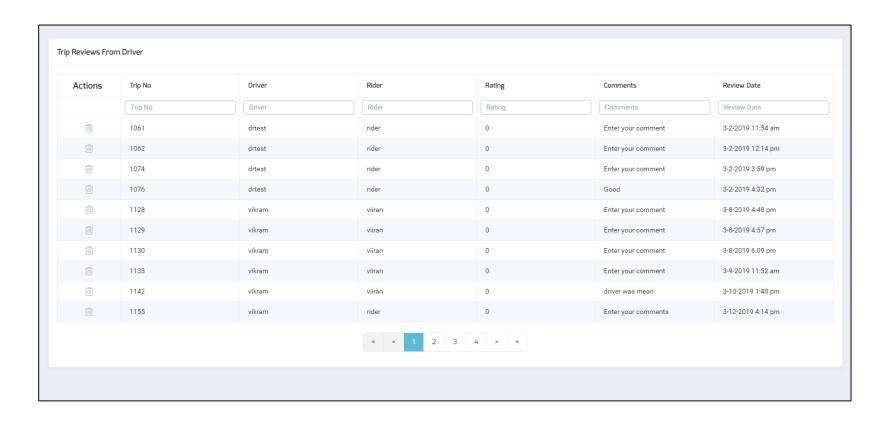
Admin can also has the option to view the trip of the rider.







Admin can view and manage the ratings and reviews of the rider.







Driver ratings to the rider can be viewed and managed by the admin.

Driver Ratings	Ratings From: Froi To: To FILTER		
Driver	Code	Phone	Ratings
Driver	Code	Phone	
test	DRV002	******576	0
mkuser	DRV005	******963	0
test user	DRV006	*******852	0
9999999	DRV009	******428	0
drtesters	DRV017	******709	0
chaman	DRV018	******985	0
gert	DRV020	*******288	0
Albert	DRV021	********600	0
zbdj	DRV023	*******398	0
redy	DRV025	*******084	0
	« < 1 2 3 4 >	>	





Rider ratings to the driver can be managed by the admin.

Rider Ratings Ratings From	m: Froi To: To FILTER	
Rider	Phone	Ratings
Rider	Phone	
garr	******627	0
Aaron	******617	0
vodro	******599	0
test	******789	0
davvvv	*****599	0
James	******258	0
Mannix	******829	0
faruk	******603	0
adullah	******201	0
chaman	******985	0
	« < 1 2 3 4 » »	





Promo codes can be added from the admin side, validity start date, end date, start time, end time, and the time limit to use

Add Promo Code		
Promo Code		Flat Discount Amount
K8Q7LW1	GENERATE COUPON CODE	Discount
Validity Start Date		Validity End Date
Jan 6, 2020		Jan 6, 2020
Start Time		End Time
Click to Select a Time		Click to Select a Time
Total Usage Limit for this Code		
Usage Limit		
Days -> • Mon • Tue • Wed • Thu • Fri • Sat • Sun		
Applicable Only for First Ride Only		





The added promo codes can be edited and managed with this option.

View PromoCode I	ew PromoCode Details						
Actions	Promo Code	Activation Date	Expiry Date	Start Time	End Time	Usage Limit	Discount Amount
ACTIONS	Promo Code	Activation Date	Expiry Date	Start Time	End Time	Usage Limit	Discount Amount
	GRE5F8T	December 13, 2019	December 31, 2019	12:00:00 am	11:00:00 pm	5	10
	Lili	October 28, 2019	October 31, 2019	02:30:49 pm	11:30:57 pm	50	90
	NF6DGM5	October 21, 2019	October 30, 2019	12:02:26 pm	11:02:27 pm	10	10
	SUPER50	October 14, 2019	March 1, 2020	12:00:00 am	11:59:59 pm	1000	100
	N0KAHIR	October 12, 2019	October 12, 2019	05:14:16 am	08:14:31 pm	10	20
	HAN7G5W	September 1, 2019	September 3, 2019	08:00:00 pm	11:00:00 pm	1	11
	E37MHZA	September 1, 2019	September 3, 2019	04:00:00 am	11:00:02 pm	1	10
	9AMWAYK	August 13, 2019	September 4, 2019	12:00:00 am	11:58:59 pm	100	3
	V5RV7S7	July 29, 2019	July 29, 2019	12:00:00 am	01:00:00 am	10	48
	E5QTW1G	July 29, 2019	July 29, 2019	12:00:00 am	01:00:00 am	10	10
			« <	1 2 > »			





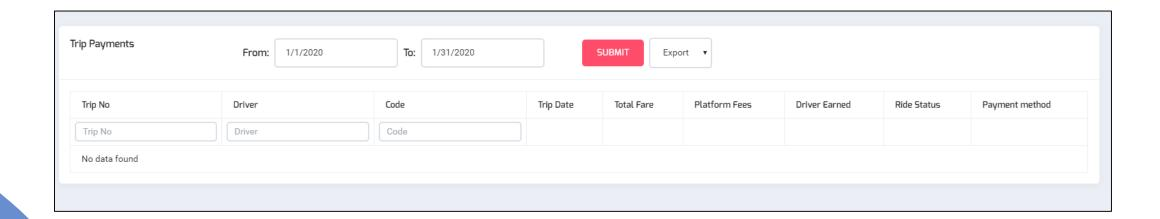
It also includes Offer title, Offer start date, end date, and about offer.

Select Offer Start Da	te (*)					
Click to Select a	Date					
Select Offer End Dat	e (*)					
Click to Select a	Date					
Title (*)						
Enter the Title						
Description (*)						
						//
Offer Image (width:	150px , height 15	Opx) Choose F	File No file o	chosen		





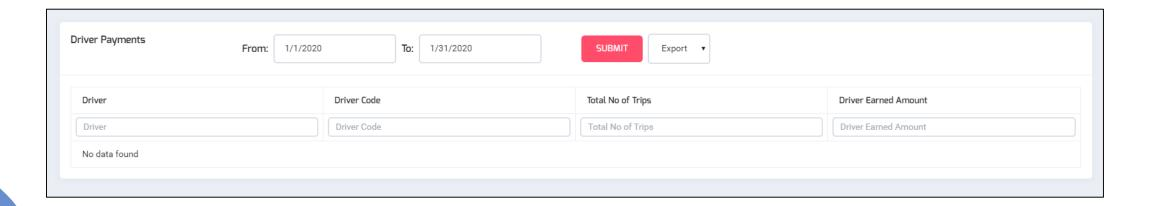
Trip payments can be viewed and managed.







Driver payment report such as the number of trips taken and the earned amount can be viewed and managed.







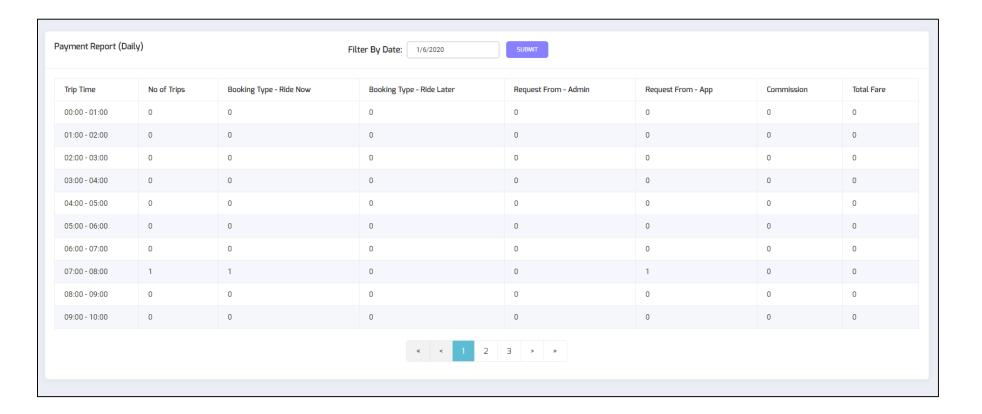
Rider wallet report enables view wallet details, phone number, balance, etc.

Rider Wallet Report	From: Click to Select a Date To: Click to S	ielect a Date SUBMIT Export ▼	
View Transaction Details	Name	Phone Number	Balance
	Name	Phone Number	Balance
	vamsi	9959033530	100
	Udyan	9871466213	0
	ludic	9874126880	0
	Mrinal	9986518875	0
	Devi	8870882153	88.62
	rider	9709709709	50
	tester	9809809809	300
	test	1111111111	0
	niz	8220844459	4816.05
	John	6970335856	0
		« < 1 2 3 4 > »	





Daily report shows rides via ride now option, ride later option, request from admin, request from app, commission, and the total fare.







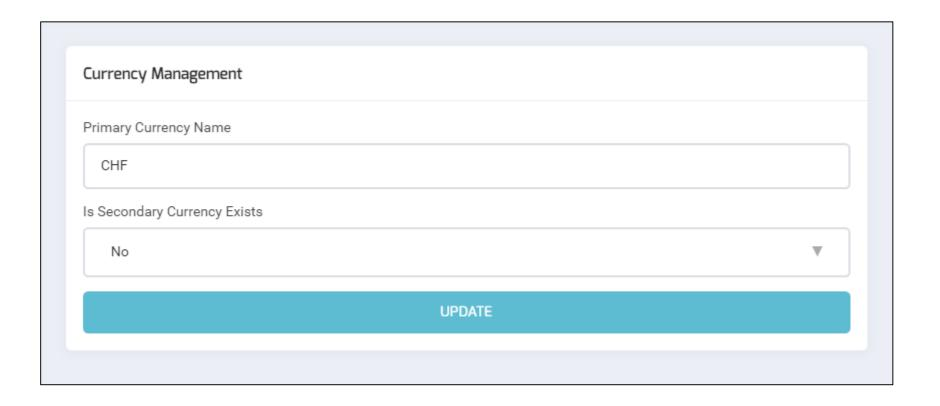
The car make companies and the model could be viewed and managed by the admin.

Actions	Car Make	Models Available (Comma Separated)
+	Car Make	Models Available (Comma Separated)
	Toyota	Axio, Aqua, Prius, Premio, Super Saloon, Vits, Allion, Yaris, Fleet, Corolla, C-Hr, Land Cruiser, Hilux, Noah, Corolla Fielder, Hiace, KDH, Avanza, Dyna, Vezel
	Bajaj	2Stroke,Re170,Re175,Re205,Re
	TVS	King,Scooty,Bike
	SUZUKI	Wagon R, Spacia, Stringray, Alto 800, Alto K10, Estilo, Every, Baleno, Swift, Celerio x, Celerio, Alto Jaban, Carry, Husrler, Jimny, Zen, Turbo, Omni,
	Tata	Nano,Twist,Indico
	Piaggio	Ape,Mahindra,Axe
	Honda	Civic,Grace,Fit,Fit Shuttle,N WRN,N Box,Insight,Freed,Brio,CR-V,Vezel,Hornet, Dio, HR-V,Accord
	Nissan	Caravan,Fb15,FB16,Fb14,Leaf,Clipper, March, Jeeb,Homy,Wingroad,Vanette,Mogo
	Golden Dragon	Van XML6532,Mini Bus, Bus 40,
	Mazda	Axela, familia, Astina, CX1,CX2,CX3,CX4,CX5,CX6,CX7,CX8,CX9,Bongo,Rx1,Rx2,Rx3,Rx4,Rx5,Rx6,Rx7,Rx8,Rx9,Interplay, 626, Browny, Demio, Flair, 323, Venette,Capella,Tribute,Titan





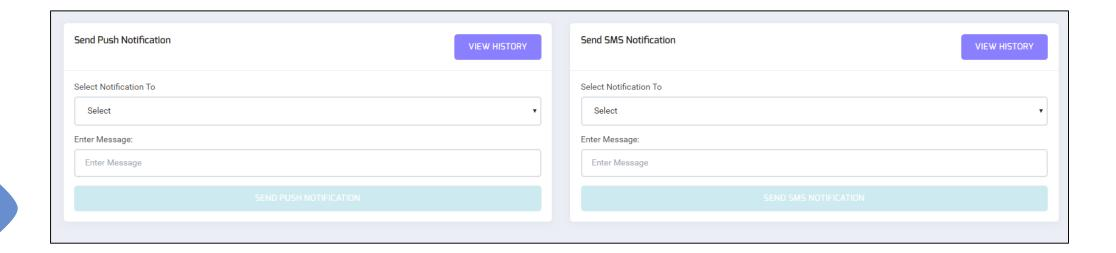
Can add or edit the currency, also it has the option to add the secondary currency.



Send Push and SMS Notification



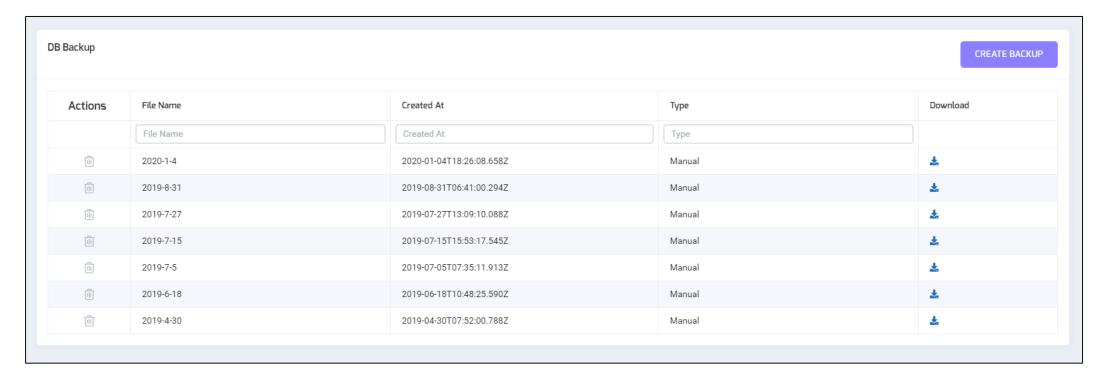
Admin can send push notification and SMS notification to the riders or drivers.







Database backup can be done with additional information like filename, created time, and type.



For Assistance



HEAD OFFICE ADDRESS:

USA ADDRESS:

146, 147 Vakil New Street,

1802 North Alafaya Trail,

Simmakkal,

Orlando, FL. 32826,

Madurai, Tamil Nadu. India.

[By appointment only]

AUSTRALIA ADDRESS: ***





Unit 2, 29 Business Park Drive,

Notting Hill, Victoria, Australia.

Postcode: 3168,

Phone No: 1300 303 747

BANGALORE ADDRESS:

#883, Chinmayee Arcade,

2nd floor, 10th cross,

JP Nagar 7th phase, RBI Layout,

Opp Big Bazaar, Bangalore – 560078.

Phone no: (321) 615-3216 **Office:** (0452) 436-6678

Phone: +91 99766 59085, +91 98425 67828 WhatsApp: +91 9222 47 9222

Skype: Abservetech [or] Balakannav **Email ID:** support@abservetech.com

